GINEERING (R) ctemaq.com

July 2019 | Vol. 71 | Issue 7

EASE THE LEAP TO LIGHTS OU

Automating wire EDMing without a slugfest

Also in this issue

- > Tools and techniques to effectively machine titanium
- > Toolholders for extended-reach applications
- > Indexable inserts offer advantages



CATCHING '22'

Effectively machining titanium alloys requires suitable cutting tools, machine tools and monitoring systems.

By Alan Richter

pplications for machining titanium alloys are on the rise, especially in the aerospace industry. This growth results from more carbon fiber-reinforced polymer being put into aircraft for weight reduction purposes, according to Scott Walker, chairman of Mitsui Seiki (U.S.A.) Inc., Franklin Lakes, New Jersey. He explained that the composite material increases a plane's susceptibility to electrolysis erosion when introduced into structures that traditionally incorporated a significant amount of aluminum. "A battery is basically carbon fiber, aluminum and water. That is why titanium has migrated. When you had all aluminum, you did not have that issue."

Most titanium machining applications involve Ti6Al4V (6% aluminum and 4% vanadium) while others typically need Ti-5553 (5% aluminum, 5% molybdenum, 5% vanadium and 3% chromium) and 10-2-3 titanium (10% vanadium, 2% iron and 3% aluminum).

"A lot of aircraft guys have tried to steer away from 5553 and 10-2-3 because of the difficulty and cost of machining it," Walker said. "However, those materials are still required on the high-stress areas on the aircraft, like engine



A Mitsui Seiki 5-axis trunnion horizontal machining center machines a titanium aerospace component.



ctemag.com

For more information about Caron Engineering's Tool Monitoring Adaptive Control system, which helps cut difficult-to-machine materials, view a video presentation at www.ctemag.com by scanning the QR code on your smartphone or entering this URL on your web browser: cteplus.delivr.com/2pecq





mounts, side body cords and landing gear components."

To help jet engines run hotter and lighter than current designs, titanium producers are developing and testing new grades that might be even more challenging and costly to cut, he noted.

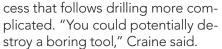
In the Cut

Effectively machining titanium, an element with the atomic number 22, begins by having the proper cutting tools. One toolmaker with offerings targeted at titanium is Allied Machine & Engineering Corp., Dover, Ohio. Other than Allied's 4TEX indexable carbide drill, the best option for drilling titanium, according to Field Sales Engineer Nate Craine, is Allied's APX drill with a special replaceable insert. Although some end users consider titanium a heat-resistant superalloy, that's not the case. "A lot of people like to lump titanium into the same category as high-temp alloys, but it's its own breed of material that needs to be treated differently," Craine said.

He emphasized it's critical to understand that friction and inadequate chip evacuation cause titanium to workharden while being drilled. As a result, a titanium workpiece with a hardness of 32 HRC might workharden to 50 HRC inside the hole, which makes every pro-

) about the author


Alan Richter is editor of CTE. Contact him at 847-714-0175 or alanr@ctemedia. com.



One way to help avoid that problem is by selecting a tool with the proper relief angle so it doesn't rub the workpiece material. "In titanium, you have the propensity for the material to pinch the side of the drill, so we developed a geometry designed for greater success," Craine said.

Although that application-specific design requires the drill to run at a lighter feed rate, most titanium aerospace applications, for example, don't have a need for speed, Craine added. "The material costs are more of a concern. If you can get that job done without damaging the part, then that's a success."

In addition to the relief angle, a drill must have the correct rake angle and hone to effectively cut titanium, noted Kevin Vanderbeck, East Coast field engineer for Allied Machine.







Allied Machine & Engineering

During tool life testing at a customer's facility, this 2.5"-dia. drill produced six holes per T-A insert for a total length of 90" and two to three holes/edge with a -PWHR insert or four to six holes/edge with a -PW insert when drilling Timetal 17 (Ti5Al2Sn4Mo2Zr4Cr) with a hardness of 34 HRC at a cutting speed of 82 sfm and a feed rate of 0.0035 ipr. The high-strength, deep-hardenable forging alloy is primarily used for jet engines. According to Allied Machine, chip formation was much better when drilling at 131 sfm and 0.0055 ipr, but tool life can drop if the machining parameters are excessive.

Take your aerospace machining to new heights.

Elevate your productivity and experience oustanding predictability with **XSYTIN®-1**, a revolutionary phase-toughened ceramic insert grade.



18695 Greenleaf Drive, PO Box 1040, Saegertown, PA 16433-1040 www.greenleafcorporation.com | www.greenleafglobalsupport.com

For more information, visit www.greenleafcorporation.com/xsytin-1.

ARCHCUTTINGTOOLS.COM



BRINGING A NEW SYNERGY TO CUTTING TOOL SOLUTIONS





Integral Shank Indexables Solutions

- ARCH offers integral shanks in almost any connection type and size, eliminating the need for a tool holder and collet.
- Other benefits include increased rigidity and reduced runout. This enables faster feed rates, better finish, and ultimately contribute to higher throughput.





Catching '22'


However, producing a cutting edge with the correct hone is a balancing act, according to Craine. Too much of a hone and the tool performs like it is dull, while an edge that is too sharp is prone to chipping.

To further enhance its T-A drills, Vanderbeck said Allied Machine performs a proprietary process "affectionately called the ultragrind" to create the ideal cutting edge for increased tool life and chip control. "That process minimizes fracture points along the cutting edge," he added.

Without proper chip formation, titanium chips can become like ribbons and hard to evacuate. "If you are drilling anything more than three times diameter, that long ribbon will bind up and seize your tool," Vanderbeck said. "It goes bad real quick, and a lot of times you don't have time to hit that e-stop. By the time you see it, it is too late."

Keep It Cool

Tool coatings and coolant play important roles when combating the high level of heat generated from cutting titanium. For coatings, Vanderbeck recommends



TiAIN or Allied Machine's proprietary AM200 or AM300. The advantage of AM200, he noted, is that the coating achieves the same level of lubricity to overcome built-up edge as TiAIN but at a lower temperature.

Craine added that Allied Machine offers polished inserts with AM300 coating to minimize the chance of titanium sticking to the coating.

But without an ample supply of coolant, even the most heat-resistant coating will struggle. "The more coolant you can get, the better," Craine said, adding that it must be a water-soluble solution instead of oil because titanium is flammable. For that same reason he also recommends that the coolant be delivered through the tool. "I've drilled a onetimes-diameter hole with flood coolant, but that is as deep as I would go in most circumstances."



The combination of a rigid machine tool and a strong spindle connection is ideal for cutting titanium. Being able to precisely machine titanium at maximum removal rates requires close attention to the machine tool, the tool/ workpiece interface and the spindle connectionthe "handshake" between the machine tool and the toolholder.

Although one East Coast manufacturer running straight oil as coolant didn't have problems with flammability, the company definitely wasn't achieving optimum results. Oil is necessary for lubricity and reduction in friction, but water is also important as it pulls remaining heat away from the cutting zone."

Once Vanderbeck's New Eng-

land-based customer switched to a water-soluble coolant, it achieved longer tool life than when the company originally had started using straight oil, he added. "Tool life is much longer and more stable, and their chiller isn't working as hard as it once was when they used oil and struggled to manage the dissipation of the heat."

Electric Spindles for Machining Centers HES510: 50,000 RPM MAX HES810: 80,000 RPM MAX **ULTRA HIGH SPEED & SUPER PRECISION** Transforms CNC Machines into High Speed Machining Centers

- Ultra-Precision Ceramic Bearings for High Speed Performance
- Integral Motor and Spindle Construction
- Emergency Break-Away Connector
- Air-Cooling System
- Small Diameter Drilling and Milling



Large Variety of Tapers Available

NSK AMERICA CORPORATION

www.NSKAmericaCorp.com 1800 Global Parkway, Hoffman Estates, IL 60192 Phone: (847) 843-7664 | Toll Free: (800) 585-4675 | Fax: (847) 843-7622 info@nskamericacorp.com

Mitsui Seiki



Vanderbeck pointed out it's essential to maintain coolant at the correct concentration, which is a bit higher for titanium applications. "I strongly recommend that manufacturers consult their coolant supplier for the best coolant concentration for their titanium applications."

A Changing Strategy

As cutting tool manufacturers design cutters that have significantly more positive rake angles, not as much cutting force is required to shear titanium compared with past offerings, said Mitsui Seiki's Walker. This change enables end users to achieve the same metal removal rate with less thrust. Cutting titanium with a machine tool that provides high torque and high-force axial feed capability is the strategy.

He added that toolmakers are producing cutting edges that can handle more heat while evacuating chips more efficiently, which enables higher cutting speeds. "In the old days, we would cut around 180 sfm. Today, they are at 340, 440, 540 sfm."

From a machine tool design



Drill with confidence

Star's special design carbide drills feature geometries and coatings for enhanced results while machining various materials including titanium applications.

- Engineered and manufactured to order
- Helical or straight flute
- High performance geometries
- Advanced coating options
- Reconditioning services available

For more information or to request a quote, give Star SU a call or visit our website:





standpoint, machine builders must increase the torque profile and be able to run at a higher rpm to increase the mrr, Walker said. "For example, back in the day when we were building hard-metal machines, we would have 2,000 ft.-lbs. of torque at 106 rpm." When running at 300 rpm, the torque curve drops significantly and the torque becomes insufficient to maintain the same speeds and feeds, he added. "This means the gearboxes now need to be built to accommodate 2,000 ft.-lbs. at 400 rpm instead of 100 rpm. The gearboxes need to have wider gears and be more robust to be able to take the

stock removal advantage that you can now get with these new cutters and thrust capabilities over the 75,000-hour life target of the machine tool."

For instance, about 4,000 lbs. of thrust force on an axis is needed to remove about 20 in. 3 /min. compared with the previous requirement of 5,000 lbs., he added.

Another change is the necessity to have active damping in the machine to control chatter based on the lon-



Caron Engineering's TMAC system can monitor multiple sensor channels simultaneously and from any networkconnected device, including smartphones.



Allied Machine & Engineering Corp. 330-343-4283 www.alliedmachine.com

Caron Engineering Inc. 207-646-6071 www.caroneng.com

Mitsui Seiki (U.S.A.) Inc. 201-337-1300 www.mitsuiseiki.com ger range of cutting impact frequencies than in the past, Walker said.

Because cutting titanium at a peak performance level puts heavy demands on a machine tool, machine builders must rise to the occasion to remain competitive. Boeing Co., for instance, requires 98.5% spindle availability time, Walker said. "That means whenever you want to use the machine, 98.5% of the time it needs to be available to run. You need to monitor that asset and predict the maintenance schedules to fix things that are going to break before they break."

Power Monitor

A monitoring system Mitsui Seiki installs on its machine tools is Tool

A new old name for CNC multi-spindle and grinding machines!



Schütte might not be a well-known name to you now, but that's about to change. We've been building high-quality machine tools for over 100 years and, today, offer a comprehensive line of CNC multi-spindle and grinding machines for high-precision production parts used in the automotive, aircraft, medical, appliance, semiconductor and other markets.

See what Schütte can do for you...

We offer standard machines in 18, 20, 32, 36, 46 and 51mm bar capacities, 6- to 10-spindle, for low to high production work. Unique features include free speed selection in any position

with all drives, guideways, hoses and cables outside the machining envelope. Suited for a wide range of machining operations, with C- and



Y-axis availability for the most complex jobs.

Schütte provides unmatched accuracy in profile grinding and our **SigsPRO** software is the industry benchmark for cycle simulation and precise calculation of production time and costs to make you more competitive. Turnkey medical and

orthopedic applications are a specialty, as we provide full application software and tooling for implants, dental and microelectronic applications.



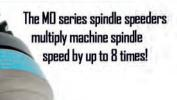
Now offering NUMROTO software.

Schütte...a name to know

Visit www.schutteusa.com for details rfq@schutteusa.com 517-782-3600



U.M.G. MO Series Spindle Speeders



Achieve up to 35,000 maximum RPM.

10 1

- Maximum speeds based on 100% duty cycle.
- Improved performance with carbide tools.
- Take the burden off your machine by letting it run at lower rpm's
- Coolant thru options available.





TA Heavy Duty

Other OMG Products to help you improve efficiency and productivity





BAH

Big Angle Heads

info@omgamerica.com tel. (866) 440-8519 DMGAmerica.com



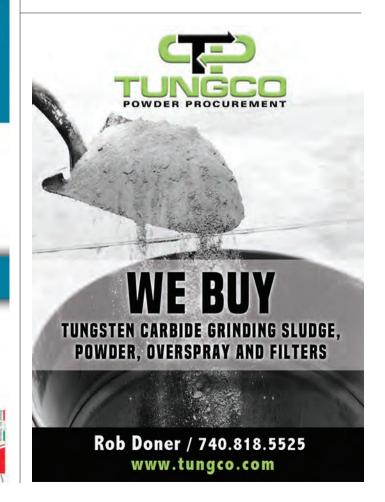
Catching '22'

Monitoring Adaptive Control from Caron Engineering Inc., Wells, Maine. TMAC monitors the spindle drive, and an increase in power indicates tool wear, said President Rob Caron. "We also do adaptive control, so we can take over the feed rate and achieve a constant power cut by modifying the feed rate in real time."

He explained that the system monitors "true power" instead of current to provide a more linear signal over the range of the spindle motor load and function as a more accurate indicator.

"If the motor is lightly loaded, with current you don't get a very linear signal or a very good representation of what is going on," Caron said. "It's much better when the motor is heavily loaded. By monitoring true power, your signal is absolutely linear whether you are monitoring a light cut or a heavy cut."

By continuously monitoring the power drive, the system reduces the feed rate only when a cutting tool starts to load up or degrade or when the material thickness or hardness increases, Caron said. "So whenever we can go faster, we will, whereas without the system the customer has to program basically worst-case



scenario, never knowing when a thicker or harder spot is going to happen or when the tool is going to break down a little more."

Feeding higher when appropriate enables end users to reduce cycle times. Caron Engineering doesn't provide any guaranteed reduction but reports that it ranges from 20% to 60% with TMAC. "In the titanium area, it is rare to ever see under a 30% reduction," Caron said. "The cycle time reduction gets higher as the materials get more challenging."

Although successfully completing a titanium part can take precedence over speed, every aerospace company, for example, is being asked to reduce production costs, according to Caron, and tool monitoring is an effective way to minimize expensive parts becoming boat anchors. "We give them the ability to prevent scrapping a part by removing a tool when it is supposed to be removed."

The system also helps overcome the challenge of finding workers with the ability to hear and understand when a tool breaks down, Caron added. "Typically, there needs to be an operator right there keeping an eye on the machine. We can do this type of work automatically, so it allows the machine to run unattended."

PCD, PcBN tool grinding machine

The RG9A is the industry's most flexible grinding solution for diamond tool geometries, its a fully automated high precision grinding machine for processing ultra-hard materials such as PCD, PcBN, ceramics and carbides.



Small-parts production grinding machine

The "VectorTM" is a growing range of machines, each variant of the range having qualities suited to niche applications or solutions. The Vector basic unit is a compact small-parts production grinding machine, in which grinding and parts handling are fully integrated.





COBORN

Precision International Corporation Precision Grinding for higher Productivity www.precint.com

COBORN

2191 S 30th Street, Haines City, Florida 33844 Telephone : 860.243.0341 Fax : 860.243.3150 Email : info@precint.com